



The pictures shown are for illustrative purposes only. For shape, material and color specifications refer to internal descriptions.

Orn 500 Technical data

GMR ENLIGHTS

rev. 2022.07



(6

Openable Openable fixture with basic tools Replaceable internal components using basic tools.

OPTICAL TECHNOLOGY

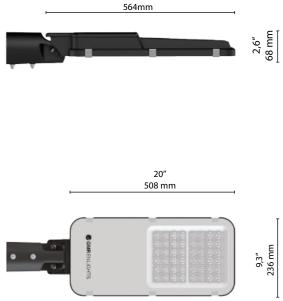
STANDARD

EN 60598-1, EN 60598-2-3, EN 62471, EN 55015, EN 61547, EN 61000-3-2, EN 61000-3-3

CONFORMITY | PROTECTION

CONFORMITY PRC	DTECTION					
Conformity	Salt spray test	Vibration test passed				
	ISO 9227	IEC 60068-2-6				
	►					
Insulation classes	Protection classes	Photobiological safety				
		Classe 0 Exempt				
	66 (09)	group IEC/TR624				
Plus						
		SEPARATE UNITS IPEA MIN				
CUT OFF OPTICA FLEXIBIL		(ELECTRICAL AND OPTICAL)				
LIGHTING FIXTURE	FEATURES					
General features						
Power source:	220-240V 50/60Hz tole	erance +/-10%				
Current supply:	349 mA 525 mA 700 mA	up to 1000 mA (P _{max} = 147W				
Power Factor THD:	≥0.95 <10 % (At full loa					
Expected life (Ta=25°):	> 100.000 h L90B10 @	LED 350mA				
Operational temperate	ure (Ta): T _{min} = -40°C T _{max}	= +55°C up to 35W				
		+40°C 1050mA				
		+50°C 700mA				
Storage temperature:	-40°C/+80°C					
Overcharge protection:	÷	Main surge immunity up to 10kV				
Disconnector: Standard functions:		Optional Current fixed Virtual midnight CLO				
	Current fixed printial find	inight (CLO				
Materials	Dis sent al un initiat I FN	1706				
Lighting fixture:	Die cast aluminium EN	1706				
Optical system:	Optics in PMMA Aluminium reflector, 99.7	7% oxidised and polished purity				
Screen:		tempered glass Th. 4mm				
Gaskets:	Removable silicon	1 3 1				
Cable gland:	Polyamide PA66 PG16	Ø 14mm MAX IP 66				
Screws and bolts:	AISI 304 stainless steel					
Fixture color:	GMR dark					
Silkscreen color:	RAL 7047					
LED FEATURES						
LED data 4.000 K - 640		25°C [Tj] ≤ 3 step MacAdam				
Color temperature:	3.000 K 4.000 K 5.700	K				
O PTIONAL						
Additional surge prote	ector SPD with warning LED C	CLASS 1 CLASS 2 12kV/kA				
device:						
Electrical equipment:	0,5 m power cable with 2-3					
	Disconnector and cable cl	amp cross section 1.5mm ² ÷ 4mm				
Optional functions: (page: Functionality)	DALI-DALI2 DALI SENS	OR				
Connectors and socket	ts: NM (Nema Socket) LM(Lumawise Zhada Sockot)				
connectors and socket		Lumawise Zhaga Socket) I Zhaga GPS remote control				



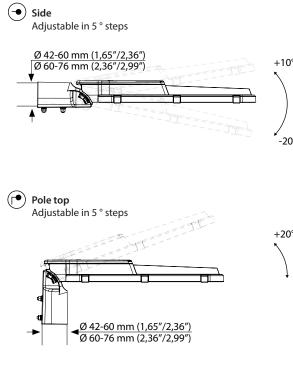


22″

Scale: 1:10

Max. weight CXS Lateral: 0,03 m² |Plan: 0,12 m² 5,2 Kg

FIXING TYPE

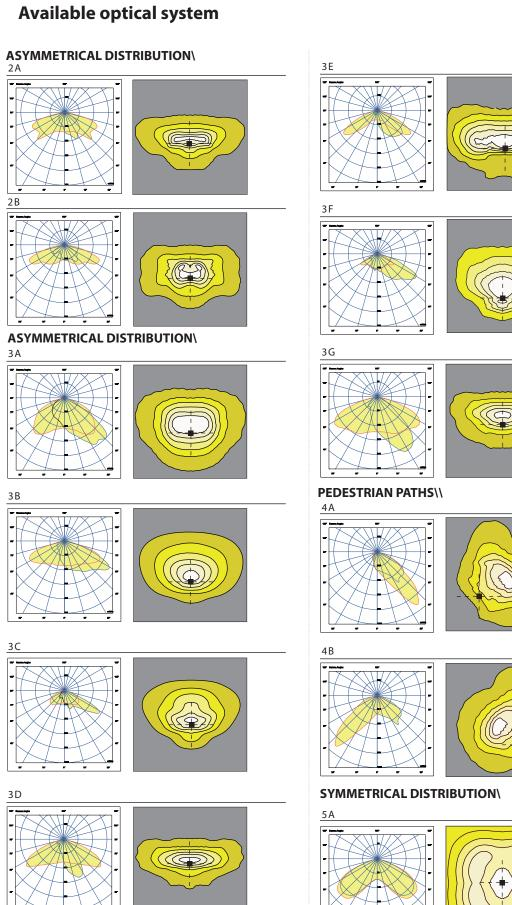


GMR ENLIGHTS s.r.l. • Quality system certificate ISO 9001:2015-ISO 14001:2015 • phone:+39 0543 462611 • fax:+39 0543 449111 • sales@gmrenlights.com • www.gmrenlights.com The information in the data sheet may be subject to variations and implementations; please check the latest news on www.gmrenlights.com • The pictures used are purely for information. Tolerance: size +/- 1%; weight +/- 3%.

Orn 500 Available optical system

GMR ENLIGHTS

rev. 2022.07



GMR ENLIGHTS s.r.l. • Quality system certificate ISO 9001:2015-ISO 14001:2015 • phone:+39 0543 462611 • fax:+39 0543 449111 • sales@gmrenlights.com • www.gmrenlights.com The information in the data sheet may be subject to variations and implementations; please check the latest news on www.gmrenlights.com • The pictures used are purely for information.

Orn 500 Photometric data | LED modules nominal data



rev. 2022.07

The LED modules nominal data refers only to the LED light sources in a standard version, with 4000 K color temperature, color rendering index CRI 70 min. and a junction temperature tj of 25°C. The LED nominal data are extrapolated from the manufacturer documentations.

ED code		(•) I [mA]	Luminous flux [lm]	Power [W]	Efficiency [lm/W]
GL06		350	5030	22,6	222
	_	525	7351	33,8	217
	_	700	9454	45,9	206
		1050	13512	71,4	189
GL08		350	6707	29,8	225
		525	9801	45,5	216
	_	700	12606	61,4	205
		1050	18016	95,2	189
GL10		350	8383	38,7	217
		525	12252	58,7	209
	_	700	15757	77,8	203
		1050	22520	119,6	188
GL12		350	9973	45,5	219
		525	14573	68,7	212
	_	700	18655	92,5	202
		1000	24797	134,8	184

GMR ENLIGHTS s.r.l. • Quality system certificate ISO 9001:2015-ISO 14001:2015 • phone:+39 0543 462611 • fax:+39 0543 449111 • sales@gmrenlights.com • www.gmrenlights.com

The information in the data sheet may be subject to variations and implementations; please check the latest news on www.gmrenlights.com • The pictures used are purely for information. Luminous flux tolerance +/- 7% | Power tolerance +/- 5% | Power tolerance in zhaga versions or with D4i / SR power supply +/- 10%

Orn 500 Photometric data | Lighting fixture measured data



rev. 2022.07

The lighting fixture measured data refers to GMR ENLIGHTS products in a standard version, with 4000 K color temperature, optica type 3C and an ambient temperature ta of 25 °C.

GMR ENLIGHTS offers the possibility of driving the device with custom currents (•).

Feature availability is subject to configurations. To obtain luminous fluxes and efficiencies of the lighting fixture in case of optic type and/or color temperature and/or color rendering index different from the standard use the conversion factors shown in the tables.

Order code: OR5_GLxx		(•) I [mA]	Luminous flux [lm]	Power [W]	Efficiency [lm/W]
GL06		350	4426	26,0	170
		525	6469	38,0	170
		700	8320	51,0	163
		1050	11891	78,5	151
GL08		350	5902	33,5	176
		525	8625	50,5	171
		700	11093	67,5	164
		1050	15854	103,5	153
GL10		350	7377	43,0	172
		525	10782	64,5	167
		700	13866	85,5	162
		1050	19818	130,0	152
GL12		350	8777	50,5	174
		525	12825	75,5	170
		700	16417	100,5	163
		1000	21821	146,5	149

OPTIC CONVERSION FACTOR LUMINOUS FLUX		Tk CONVERSION FACTOR LUMINOUS FLUX		CRI CONVERSION FACTOR LUMINOUS FLUX	
Optic type	Flux multiplier	Tk [K]	Flux multiplier	CRI (color render index)	Flux multiplier
1A 1D 3G 5A	0,99	3.000	0,96	70	1,00
3B 3D	0,98	5.700	0,99	80	0,93
1B 2A 4A 4B	1.00				

^(*) See pag: Available optical system, to check the optic type availability. ^(**) See pag: Technical data, to check the colour temperatureb availability.

GMR ENLIGHTS s.r.l. • Quality system certificate ISO 9001:2015-ISO 14001:2015 • phone:+39 0543 462611 • fax:+39 0543 449111 • sales@gmrenlights.com • www.gmrenlights.com The information in the data sheet may be subject to variations and implementations; please check the latest news on www.gmrenlights.com • The pictures used are purely for information.

Luminous flux tolerance +/- 7% | Power tolerance +/- 5% | Power tolerance in zhaga versions or with D4i / SR power supply +/- 10%

0,97

0,96

1C | 3E | 3F

2B|3A

GMR ENLIGHTS

Functions

Standard functionality

Fixed current

During production, the light fixture is pre-set with a fixed current amongst the standard settings that appear in the tables on page 3. Upon customer's request, it is also possible to set a specific current (custom setting).

Virtual Midnight | Automatic dimming

The driver is programmed to automatically dim the light output according to the time. As required by regulations, the maximum output is set during initial hours and towards the end of the light fixture's operating time interval. During these hours there is statistically more traffic. The light output is then dimmed during the central hours of the operating time interval. This management is achievable through a self-learning process of the device, that establishes the centre point of the time interval. This moment is called "virtual midnight" and it is the point that the dimming profile refers to in order to know when to reduce the light output. We can manage up to 8hrs of programming that evolve around the virtual midnight and up to 5 steps of dimming. This way the light output will adjust automatically, adapting throughout the year to the duration of the nighttime, by referring to the pre-set parameters based on the centre point of the

CLO Constant Lumen Output

LEDs over time are inevitably subject to performance depreciation. This light reduction may be compensated by gradually increasing the LED's current during its lifespan, this corresponds to a gradual increase of lumen output proportional to the amount that is naturally depreciated.

On request functionality

DALI - DALI2 Control and monitoring system

On request, the fixture can be fitted with a DALI2 communication interface. This protocol allows it to be monitored and controlled remotely through use of Dali control buses.

DALI SENSOR (D4i)

On request, the fixture can be equipped with a D4i certified power supply. This is the ideal solution for wireless sensors and/or controls. This system was developed to integrate various systems to address smart city requirements. Included is DALI2 protocol + auxiliary power (AUX) to supply power to devices and sensors. This system is usually required when using a Zhaga Lumawise socket.

LINESWITCH

This functionality by using an extra wire within the streetlight's power line, allows to dimmer to a pre-set level. For example, a centralised timer can change this value from 100% to 50%, and vice versa.

AMPDIM

This feature allows dimming using the power line controlled by an upstream flow regulator. For this feature, the flow controller must use amplitude modulation (AM).

NEMA | Nema Socket (7 PIN)

The Nema Socket is a 7 PIN connector/socket with IP66 rating, that is fitted on the fixture to make it interfaceable with various ANSI C136 compliant devices and remote-control gear.

These devices can be installed during or after installation of the light fixtures. The NEMA socket can provide power interruption and is interfaceable with DALI buses and/or 1-10V dimming. It is compatible with point-to-point node connection, and twilight sensors ect.

ZHAGA Lumawise Zhaga Socket (4 PIN)

The Lumawise Zhaga socket is a small and compact 4 Pin connector/socket, that is fits ideally with the design of GMR ENLIGHTS fixtures. With ZHAGA Lumawise sockets it is possible install the devices, sensors, ZHAGA remote controls during or after installation of the light fixtures. This socket is usually required in conjunction with the DALI Sensor feature, which involves a DALI2/D4i communication protocol in addition to 12/24V auxiliary port to supply power to the sensors. It is compatible with point-to-point wireless control solutions and SMART CITY applications to control and monitor the public lighting infrastructure.

REMOTE CONTROL ZHAGA STD

The device is installed on the lighting body equipped with D4I driver, via a prepared zhaga socket.

The remote control works at 2.4GHz frequencies, and communicates in a secure mesh network thanks to 256bit data encryption. Thanks to the better positioning of the antenna, the node allows you to cover large distances and overcome obstacles. Equipped with lux meter and accelerometer, it can work both stand-alone and within the dedicated communication infrastructure. The device implements energy saving policies that bring the average consumption to 0.19W. In the smartcity application, the node allows you to interact with the street lighting network, dimming the lighting fixtures as needed and based on traffic and weather conditions, bringing significant economic advantages to the system in terms of energy savings. The node also allows monitoring and diagnostics of the public lighting network, from a single area, to the country up to an entire city or region. The knot has a diameter of 80mm and a height of 59mm. IK09, IP66.

ZHAGA GPS REMOTE CONTROL

In addition to the functionality expressed for the STD version, this version also includes a GPS.

Thanks to GPS, the system can count on an astronomical clock as well as all the functions related to the exact positioning of the lighting body. Especially in the installation and commissioning phase, having the information relating to the positioning available simplifies and significantly speeds up the start-up of the system.

PRESENCE SENSOR

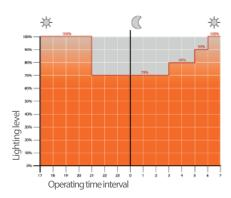
The product can be equipped with a presence sensor type zhaga book 18 in the lower part of the luminaire. In this case the lighting body is provided with Zhaga socket and Driver D4I. It is very important to carefully evaluate the installation context (height and underlying area) according to the sensing diagram of the device.

Third-party remote control

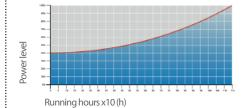
GMR ENLIGHTS fixtures are compatible with most third-party remote controls, powerline communication systems, wired systems (buses) and wireless systems.

Example of 4-step adjustment with virtual midnight


rev. 2022.07



CLO Light Flow Compensation



7 Pin Nema Socket 7 (A) and IP66 shorting cap (B)



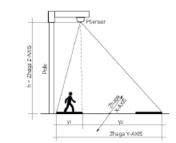
4 Pin Lumawise Zhaga Socket (C) and IP66 cap (D)



Installation example of Lumawise Zhaga



Installation example of presence sensor



Protection cycles

GMR ENLIGHTS

GMR ENLIGHTS works with cast iron, steel and aluminum. The materials are selected and processed to maximize performance and quality.

Protection of galvanized steel surfaces for poles

The protection of galvanized steel elements is achieved by following steps:

- Micro sandblasting;
 First epoxy layer application followed by: Wilting > Drying > Cooling;
 Acrylic glaze layer application followed by:
- Wilting > Drying > Cooling;
- Packing at least after 24-hour-drying at room temperature.

Protection of galvanized steel surfaces for brackets and pastorals

The protection of the galvanized steel elements is achieved thanks to:

- Micro sandblasting;
- Phosphoric pickling bath at a ph level ranging from 1.5 to 3;
- Rinsing with demineralised water;
- First powder layer application;
- Kiln firing;
- Application of a final powder layer;
- Kiln roasting of the final powder layer at 180°C (356°F);
- Cooling.

Protection of cast iron surfaces for bases

The protection of cast iron elements is achieved by the following treatments:

- Surface micro shotblasting;
- Mono-component dip galvanizing followed by:
- Wilting > Drying > Cooling;
- Epoxy micaceous primer application followed by:
- Wilting > Drying > Cooling;
- Acrylic enamel application followed by:
- Wilting > Drying > Cooling;
- Packing at least after 24-hour-drying at room temperature.

Protection of die-cast aluminium surfaces for lighting fixtures, tops, collars, brackets and pastorals

Lighting fixtures, brackets, pastoral, and die-cast accessories undergo a cycle of powder painting which creates a barrier against the corrosion of metal parts. Moreover this barrier makes the finished product comply with design specifications in terms of surface roughness, color and reflectance.

The cycle consists of the following steps:

- Micro sandblasting;
- Hot pickling bath in a zinc-based phosphodegreasing solution;
- Specific process for the preparation of surfaces before painting;
- Washing with water;
- Rinsing with demineralised water and subsequent drying;
- First bowder layer application followed by kiln baking at 180°C (356°F);
- Final powder layer application using a High Durability product and final kiln roasting at 180°C (356°F).



Salt spray test

The top quality of such treatments is confirmed by salt spray tests performed in accordance with standard ISO 9227:2017 Neutral Salt Spray test (NSS). The test was carried out for 8.000 hours at 35°C (95°F) and demostrated through the report test released.



GMR ENLIGHTS s.r.l

Legal headquarters: Strada Provinciale Specchia - Alessano, 68 • 73040 (LE)

> Administrative and operational headquarters: Via Grande n°226 • 47032 Bertinoro (FC)

> > T +39 0543 462611 F +39 0543 449111

sales@gmrenlights.com www.gmrenlights.com

CAST IRON

DIE-CAST ALUMINIUM